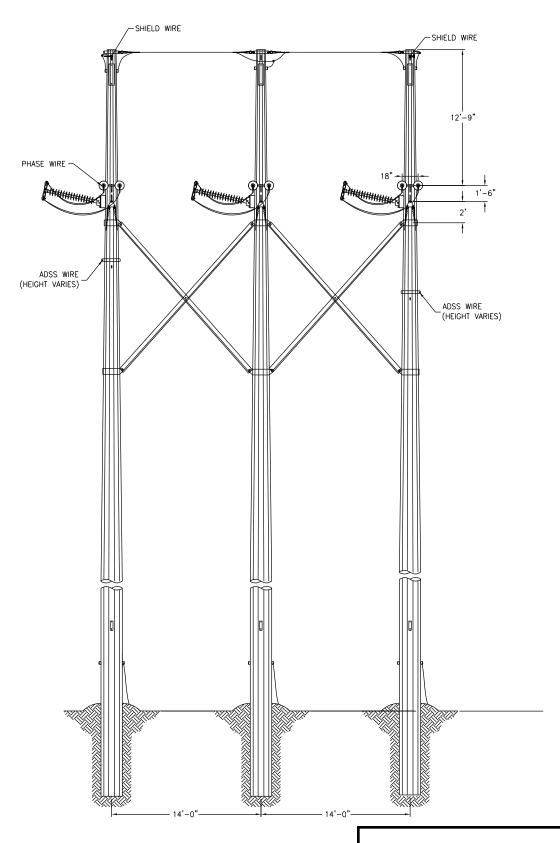


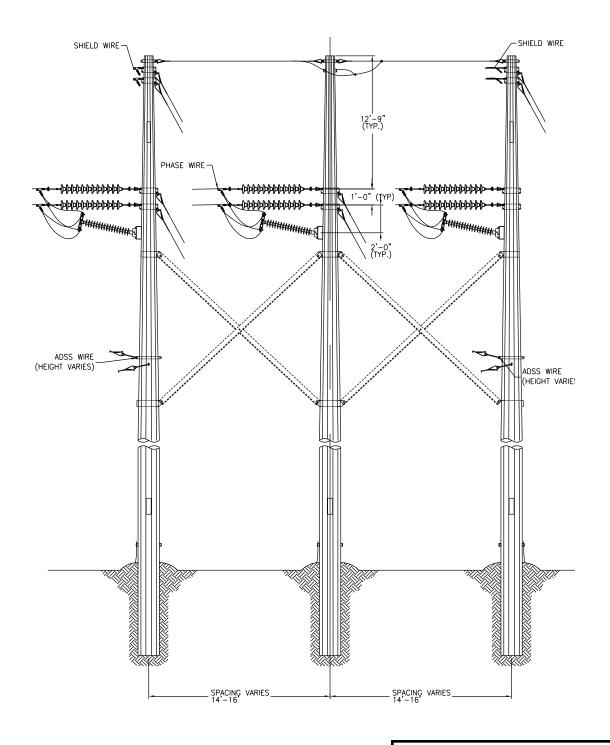
1. DIMENSIONS ARE APPROXIMATE AND SUBJECT TO CHANGE BASED ON FINAL DESIGN.

K42 LINE REBUILD PROJECT 115kV STRUCTURE GENERAL DETAILS A STEEL XARM - NO SW FILING PURPOSES ONLY



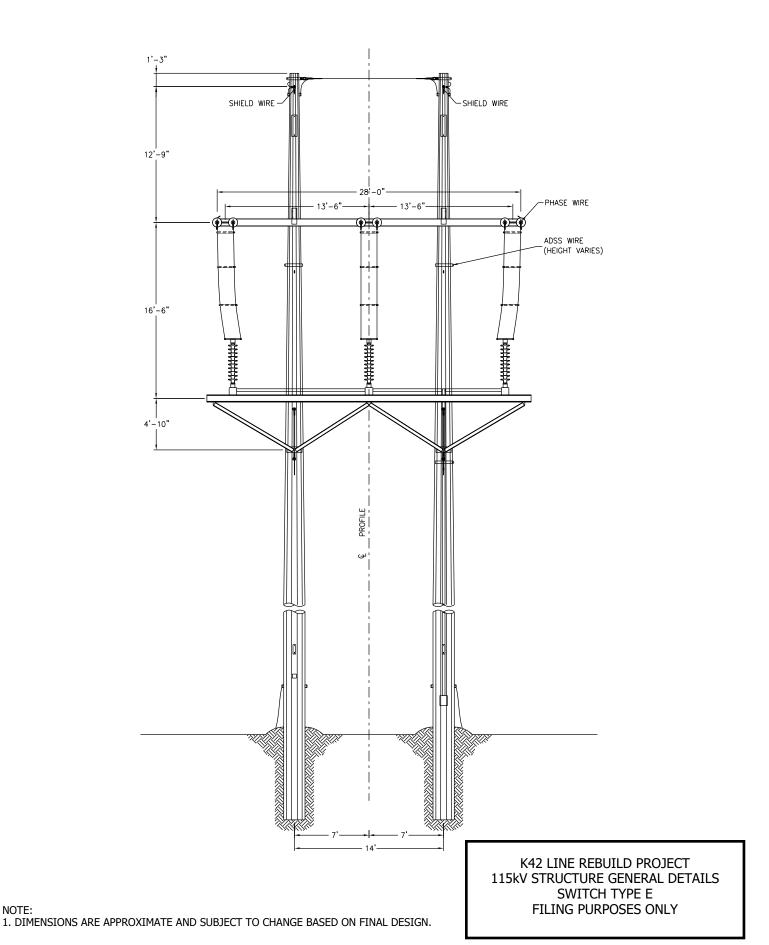
1. DIMENSIONS ARE APPROXIMATE AND SUBJECT TO CHANGE BASED ON FINAL DESIGN.

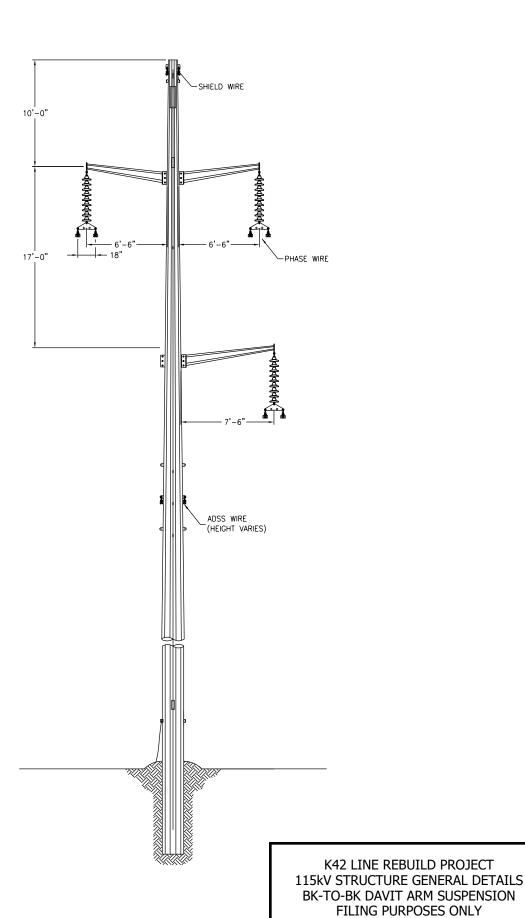
K42 LINE REBUILD PROJECT 115kV STRUCTURE GENERAL DETAILS DA-T FILING PURPOSES ONLY



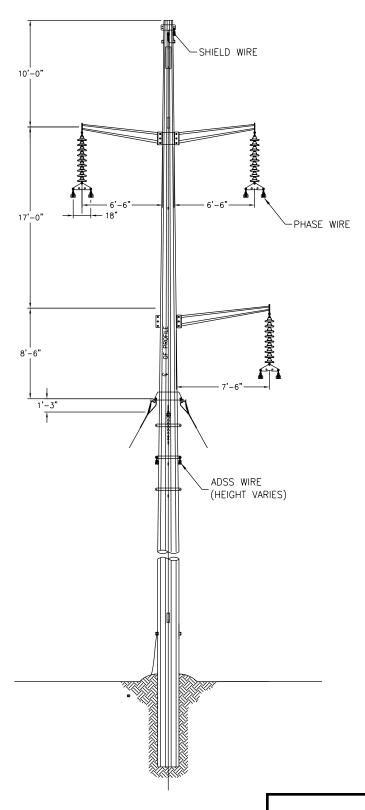
1. DIMENSIONS ARE APPROXIMATE AND SUBJECT TO CHANGE BASED ON FINAL DESIGN.

K42 LINE REBUILD PROJECT 115kV STRUCTURE GENERAL DETAILS DA FILING PURPOSES ONLY





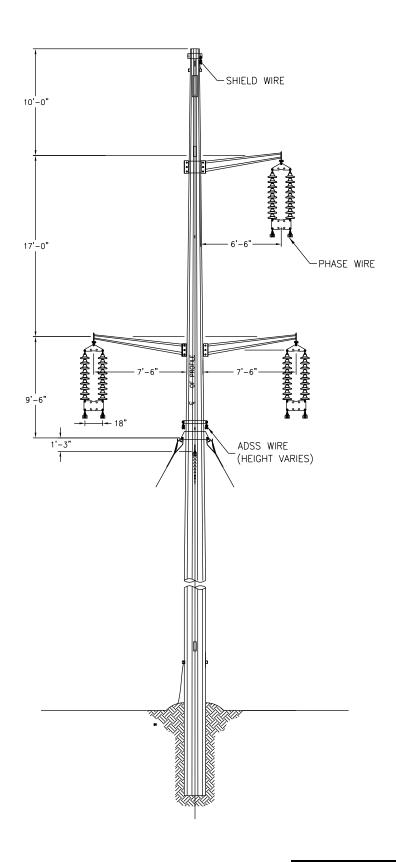
1. DIMENSIONS ARE APPROXIMATE AND SUBJECT TO CHANGE BASED ON FINAL DESIGN.



NOTE

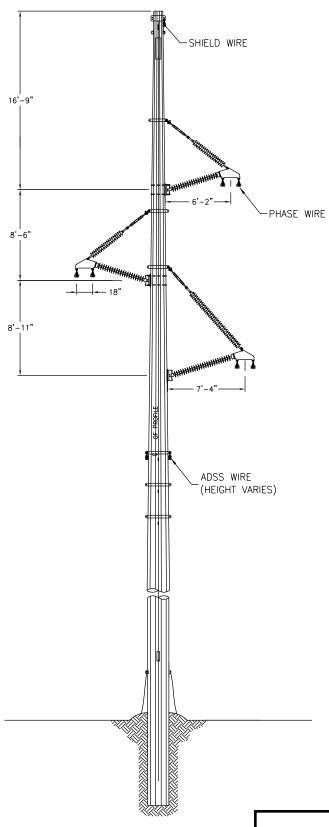
1. DIMENSIONS ARE APPROXIMATE AND SUBJECT TO CHANGE BASED ON FINAL DESIGN.

K42 LINE REBUILD PROJECT 115kV STRUCTURE GENERAL DETAILS BK-TO-BK DAVIT ARM SUSPENSION 2 FILING PURPOSES ONLY



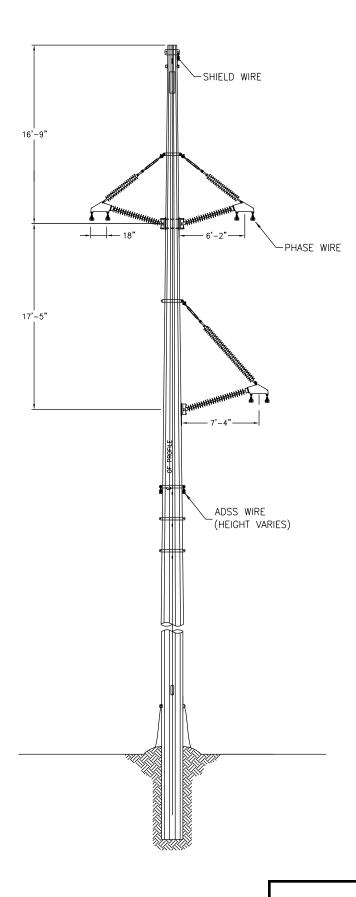
1. DIMENSIONS ARE APPROXIMATE AND SUBJECT TO CHANGE BASED ON FINAL DESIGN.

K42 LINE REBUILD PROJECT 115kV STRUCTURE GENERAL DETAILS BK-TO-BK DAVIT ARM SUSPENSION 3 FILING PURPOSES ONLY



1. DIMENSIONS ARE APPROXIMATE AND SUBJECT TO CHANGE BASED ON FINAL DESIGN.

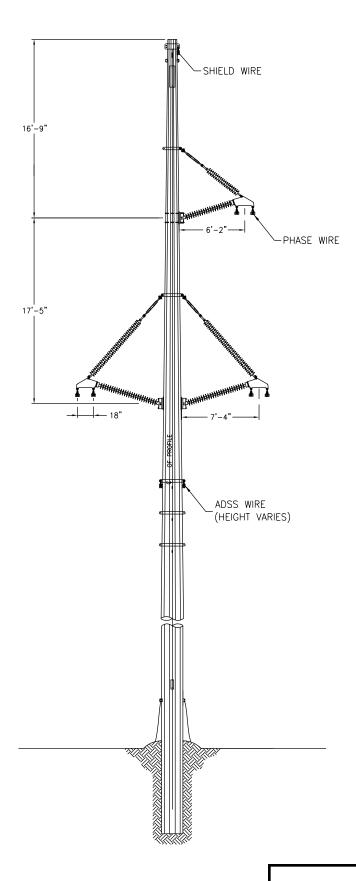
K42 LINE REBUILD PROJECT 115kV STRUCTURE GENERAL DETAILS DELTA BRACED POST FILING PURPOSES ONLY



NOTE

1. DIMENSIONS ARE APPROXIMATE AND SUBJECT TO CHANGE BASED ON FINAL DESIGN.

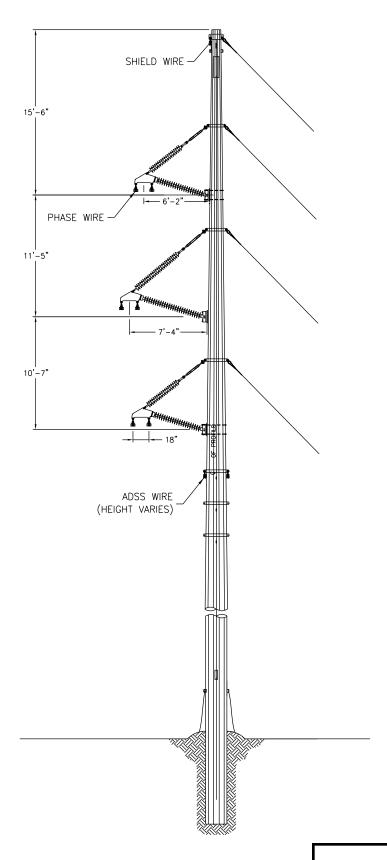
K42 LINE REBUILD PROJECT 115kV STRUCTURE GENERAL DETAILS BK-TO-BK BRACED POST FILING PURPOSES ONLY



NOTE

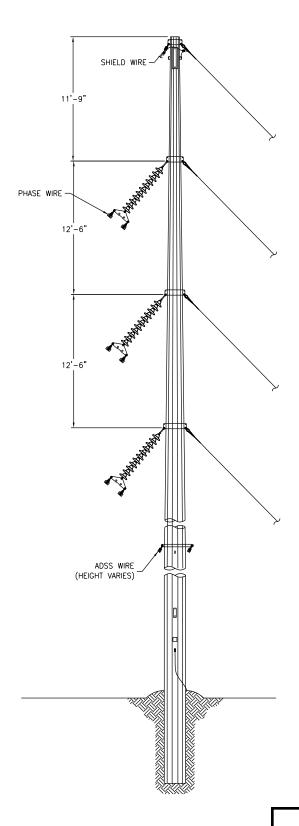
1. DIMENSIONS ARE APPROXIMATE AND SUBJECT TO CHANGE BASED ON FINAL DESIGN.

K42 LINE REBUILD PROJECT 115kV STRUCTURE GENERAL DETAILS BK-TO-BK BRACED POST 2 FILING PURPOSES ONLY



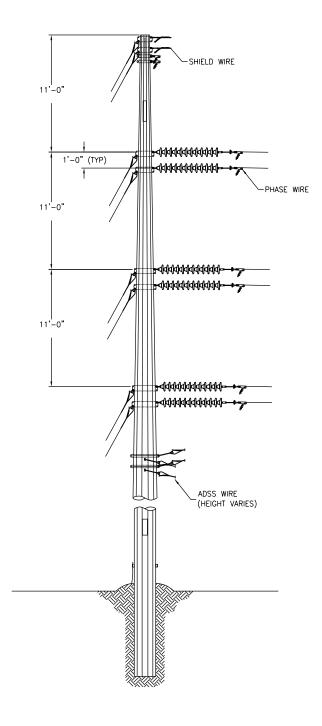
1. DIMENSIONS ARE APPROXIMATE AND SUBJECT TO CHANGE BASED ON FINAL DESIGN.

K42 LINE REBUILD PROJECT 115kV STRUCTURE GENERAL DETAILS SMALL RUNNING ANGLE BRACED POST FILING PURPOSES ONLY



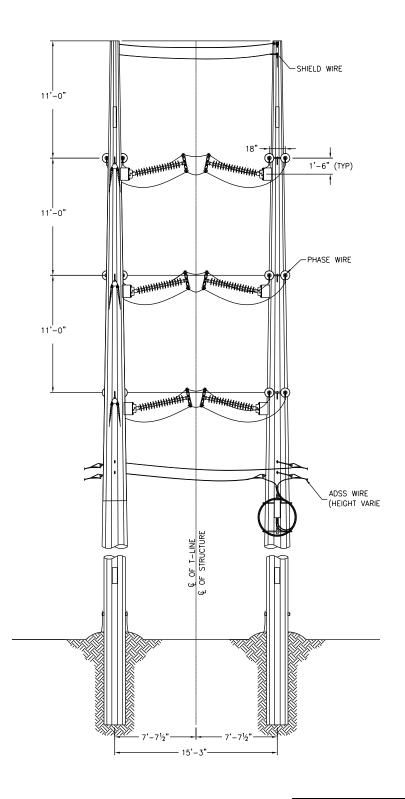
1. DIMENSIONS ARE APPROXIMATE AND SUBJECT TO CHANGE BASED ON FINAL DESIGN.

K42 LINE REBUILD PROJECT 115kV STRUCTURE GENERAL DETAILS SMALL RUNNING ANGLE SUSPENSION FILING PURPOSES ONLY



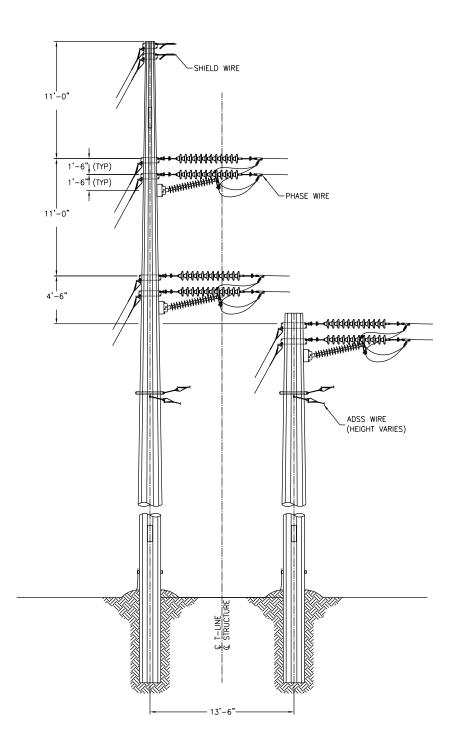
1. DIMENSIONS ARE APPROXIMATE AND SUBJECT TO CHANGE BASED ON FINAL DESIGN.

K42 LINE REBUILD PROJECT 115kV STRUCTURE GENERAL DETAILS HEAVY ANGLE DE FILING PURPOSES ONLY



1. DIMENSIONS ARE APPROXIMATE AND SUBJECT TO CHANGE BASED ON FINAL DESIGN.

K42 LINE REBUILD PROJECT 115kV STRUCTURE GENERAL DETAILS 2-POLE IN-LINE DE FILING PURPOSES ONLY



1. DIMENSIONS ARE APPROXIMATE AND SUBJECT TO CHANGE BASED ON FINAL DESIGN.

K42 LINE REBUILD PROJECT 115kV STRUCTURE GENERAL DETAILS MED ANGLE 2-POLE DE FILING PURPOSES ONLY