

VELCO's Operator Training Simulator (OTS)

Randy Ettori
VELCO SCADA/EMS Engineer
rettori@velco.com

vermont electric power company





VELCO's OTS

- Project Timeline
- Comparison with Real System
- Calculations Developed
- Completed Training
- Safeguards
- OTS Maintenance Practices
- Future Uses







OTS Project Timeline

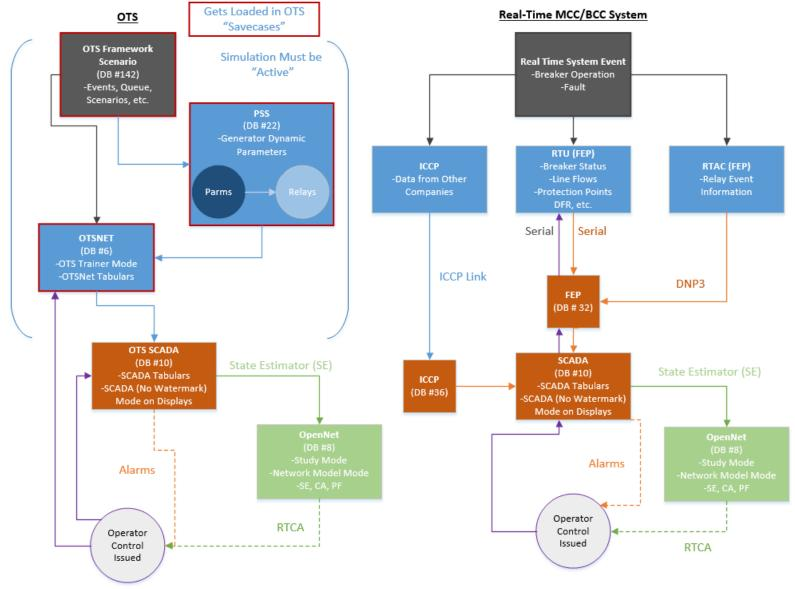
- 11/20/2018 Kickoff Meeting
- 4/1/2019 SCADA Vendor Onsite
- 7/1/2019 VELCO EMS Finishes Software Testing
- 10/22/2019 First Delivery of OTS Driven Training
- 11/13/2019 GridEx V







Relating the OTS to the Real-Time System



- Model VS Real System
- Operator Actions and Feedback
- Specialized
 Equipment/Alarms





OTS Custom Calculations/Scripts Examples

- Battery Voltage Decay
 - Station batteries aren't modeled
 - Trainer override
- VELCO STATCOM
 - Complex behavior
 - Requires different alarming based on configuration
 - Prioritized capacitor switching
 - Capacitor discharge timers
 - Capacitor Bank "hunting" alarms







Completed OTS Training

- Cycle Three OTS training scenario
- GridEx V







Cycle Three Training

Preliminary OTS training scenario:

- 1. Switching and Tagging for a planned outage.
- 2. Routine system monitoring with changing load levels
- 3. Unplanned outage of transmission line
- 4. Take action to mitigate overloads/violations
- 5. Debrief








GridEx V (November 2019)

- About GridEx
 - Biennial NERC Grid Security Exercise
 - Exercise Incident Response Plans
 - Cyber threats
 - Physical threats
 - Local and Regional Response
 - GridEx IV had 6,500 Participants, 450 organizations
 - First GridEx took place in 2011
 - Goal: Lessons Learned







VELCO and GridEx IV (2017)

- GridEx IV
- Relied on Development SCADA/EMS System
- Issues:
 - No "live" SCADA data
 - No true controls
 - Great Deal of EMS Support/Intervention







VELCO and GridEx V

- OTS was utilized
- Advantages:
 - SCADA values update from solved model data
 - Operator controls are consistent with production
 - GridEx Scenarios
 - Much easier to configure
 - Executed on timers or manually triggered
 - GridEx scenarios can be easily tested







Safeguards Against Inadvertent Controls

- Watermark
- Production Extra Sign-on
- Control Box Color
- Trainer Procedure
- Training Room Permissions








VELCO OTS Maintenance Practices

Databases

- Sync from Production
- Run scripts to make data applicable for OTS



Displays

- Transferred as they are updated*
- OTS Specific displays
 - Custom built for the Operations Trainer

- *Freeze Periods
 - No changes made to OTS
 - Scenario/Simulation Construction
 - During training cycles





Future Use Cases

- New System Operator Qualification Training
- Black Start/System Restoration Training (February 2020)
- EMS Personnel Training and Qualification







Pre-OTS System Operator Qualification Training

- Previous Training Methods:
 - Mentor delivers the OJT to the Trainee
 - Trainee Confirms Understanding of the OJT
 - Trainee discusses with Evaluator and describes actions to be taken
 - Evaluator verifies proper steps using the Task Qualification Sign-off (TQS)





OTS System Operator Qualification Training


- OJT will be delivered
- TQS will be completed on OTS
 - Consistent
 - Clear whether or not the actions met the criteria
 - Easy to document results
- Advantages:
 - Issue controls and observe effects
 - Run study cases on outages
 - Switching and Tagging Training
 - OTS changes do not alter real system







Black Start/System Restoration Training



- Currently Using BRICK simulator with ISO-NE and other LCCs
- This year OTS and BRICK
- OTS requires subtransmission actions





EMS Personnel Training

- Previously:
 - Custom save-cases
 - Real-time
- Issues:
 - The model is continually changing
 - Real-time issues are inconsistent

• OTS:

- We can create base cases for tuning scenarios
- No risk of inadvertent changes
- Follow real-time tuning procedures



